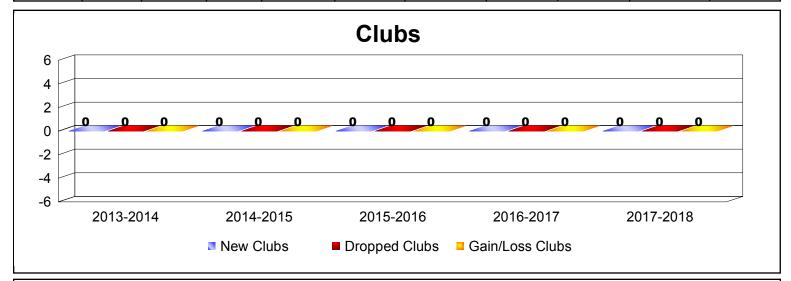
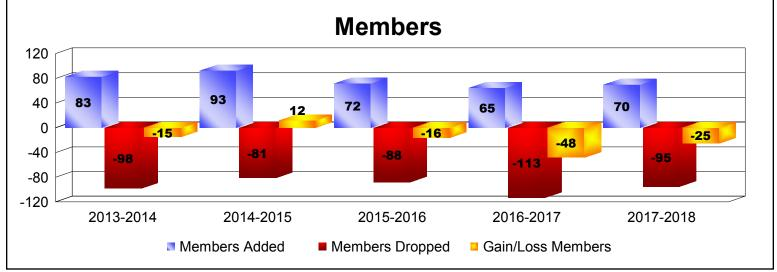
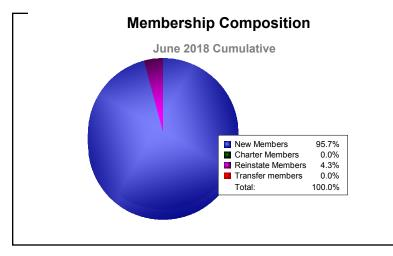
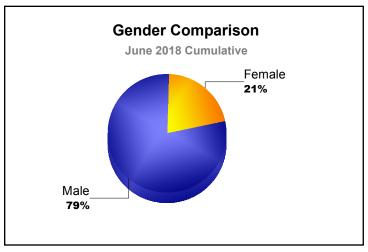
District 101SM As of June 2018 Cumulative

Year	New Clubs	Dropped Clubs	Gain/ Loss Clubs	New Members	Charter Members	Reinstate Members	Transfer Members	Total Member Added	Total Members Dropped	Gain/ Loss Members
2013-2014	0	0	0	71	0	3	9	83	-98	-15
2014-2015	0	0	0	88	0	1	4	93	-81	12
2015-2016	0	0	0	71	0	0	1	72	-88	-16
2016-2017	0	0	0	64	0	0	1	65	-113	-48
2017-2018	0	0	0	67	0	3	0	70	-95	-25
Average	0	0	0	72	0	1	3	77	-95	-18









MBR0065 Page 1 of 1 8/27/2018 9:22:01AM